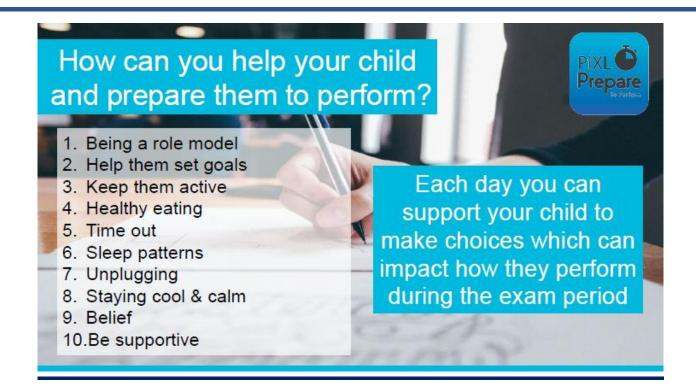


Top 10 tips to support your child through their exams

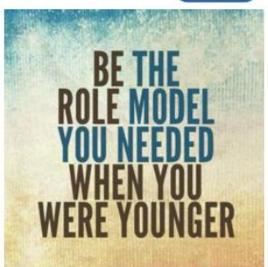


1. Being a role model

Set a good example by modelling the behaviour you want your child to adopt...

- Planning for the week
- · Eating healthily and well
- · Keeping hydrated
- · Leading an active life
- Staying calm
- · Being organised
- Good sleep habits





2. Goal Setting

- Encourage them to keep their goals planner visible – e.g. printed and displayed on their bedroom wall
- Help focus them and talk to them about their goals regularly
- Give positive reinforcement
- Connect with them about 'why' and 'what' they want to achieve





3. Keeping Active

- Encourage them to keep active on a daily basis
- Carry out exercise in manageable chunks e.g. 3 x 20 min sessions throughout the day
- Plan to do active things together on a weekend
- Go out for a walk together and get some fresh air
- Help them plan out their weekly exercise schedule in advance
- After exercise your brain functions well, so encourage a revision session afterwards



4. Healthy Eating

- Plan your family meals for the week –
 breakfast, snacks, lunches and evening
- Carry out a weekly food shop and make sure you write a list
- · Avoid high sugary and fatty foods or drinks
- · Aim to eat clean, fresh and healthy foods
- Have a couple or 'treat' meals / or meals out per week
- Use the Mark Lloyd recipes and meal planner as guidance
- Encourage them to eat breakfast everyday
- Hydration is key to brain functioning so make sure your child carries a bottle of water with them





4. Healthy Eating

A BALANCING ACT

Keep your sugar levels under control.



Eating the right food and drink can energise your system, improve alertness and sustain your child through the long exams



MIGHTY MAGNESIUM

Magnesium is involved in over 1000 enzymatic reactions in the body. It's vitally important in providing our cells with energy

Green vegetables Nuts Pulses Fish Bananas

UP THE B'S & OMEGA 3'S

B vitamins are directly involved in creating energy at a cellular level & will give you an energy boost

Green vegetables
Asparagus / Spinach
Broccoli
Yoghurt
Chicken / Salmon
Whole Grains / Brown rice
Almonds / Pecans
Eggs



6.Sleep Patterns

- Young people need between 8 9 hours sleep per night
- Help your child create a relaxing evening routine
- Make sure they don't eat too late at night
- Avoid giving them caffeine or sugary drinks late at night
- Make sure they don't work or revise too late before going to bed
- Encourage them to switch off from social media / technology at least an hour before bedtime





7. Unplugging

- Encourage them to unplug from technology everyday
- ✓ Help them switch off from technology at least 30 mins- 1 hr before going to sleep
- ✓ Support your child to appreciate the world around them rather than being governed by their phone
- ✓ Make sure they put their phone away, & on silent, while they are concentrating on tasks / revision / homework
- ✓ Help them learn to have the control to not be obsessed with their phone
- ✓ Choose some time each day/week to switch off and unplug from technology with them





8. Staying Cool & Calm

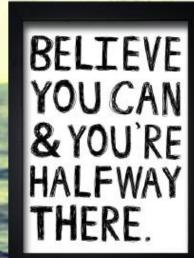
- Set a good example by staying calm yourself
- Create a relaxing environment for your child
- Help them plan out coping strategies to deal with their stress
- Give them positive distractions away from studying
- Help them understand their stress & to focus on controlling the controllables
- Promote a balance of their academic studies & other activities during the week



9. Belief

- Give them positive reinforcement
- Boost their confidence daily
- Celebrate any successes and reward them e.g. if they have achieved their mini-goals
- Try not to set your expectations too high
- Show them how proud of them you are
- · Highlight things to make them feel good
- Give them the belief in themselves to help them achieve





10. Be Supportive



- Be a good listener
- Be approachable
- Encourage them to take breaks in between revision
- Show some understanding of what they are going through
- Help them deal with their emotions & feelings
- · Offer caring advice
- · Just be there for them!



